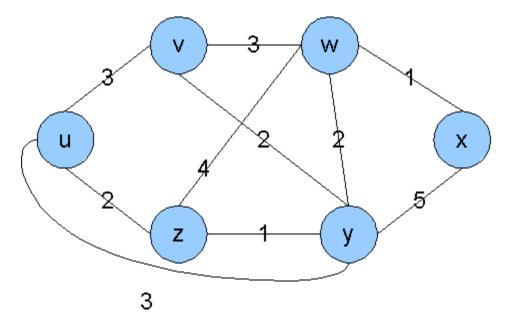
Homework #5

Yachao Shao yshao@gwdg.de



1. Dijkstra's algorithm

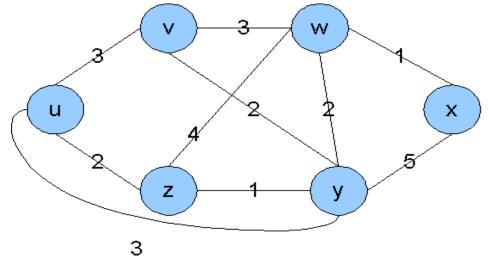
 Given the following network, use Dijkstra's algorithm to find the least cost paths from node u. Please provide a table showing the steps of the algorithm, a graph showing the resulting shortest-path tree from u and the final forwarding table of u.





Dijkstra's algorithm (cont'd)

Step	N'	D(v), p(v)	D(w), p(w)	D(x), p(x)	D(y), p(y)	D(z), p(z)



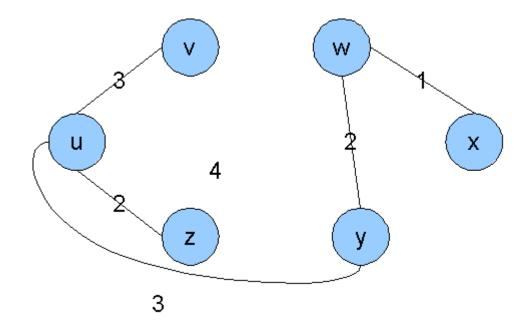


Dijkstra's algorithm (cont'd)

Step	N'	D(v), p(v)	D(w), p(w)	D(x), p(x)	D(y), p(y)	D(z), p(z)
0	u	3,u	×	×	3,u	2,u
1	uz	3,u	6,z	×	3,u	
2	uzy	3,u	5,y	8,y		
3	uzyv		5,y	8,y		
4	uzyvw			6,w		
5	uzyvwx					



Dijkstra's algorithm (cont'd)

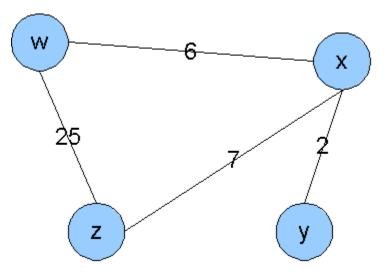


Dest.	Link.
Z	(u,z)
у	(u,y)
V	(u,v)
W	(u,y)
x	(u,y)



2. Distance Vector algorithm

 Given the following network, use the Distance Vector algorithm to find the least cost paths for all nodes. Fill the provided tables and indicate with arrows between the tables when a node sends a distance vector to another node.

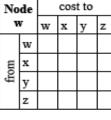


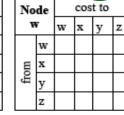


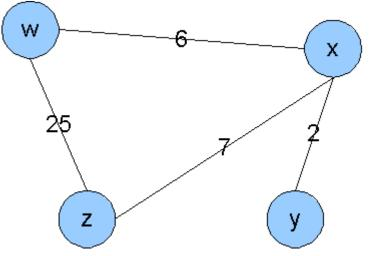
Distance Vector algorithm

No	Node w		cost to			
v			x	у	z	
w						
rom	x					
₫	uj y z					

Node		cost to				
V	w	х	у	z		
w						
x						
u y z						
	w x y	w w w x y	w x w x x	w x y w x y x x x y x x	w x y z w	







No	de		cos	t to		N
3	5	w	x	у	z	
	w					
from	x					1
ffro	y					3
	z					

Node x		cost to				
		w	х	у	z	
	w					
from	x					
ffo	y					
z						

No	de		cos	t to	
3	r I	w	x	у	z
	w				
from	х				
Ę	у				
	z				

	Node x		cost to				
			w	x	у	z	
		w					
	rom	x					
	Ą	у					
		z					

No	de		cos	t to		
у		w	x	у	z	
	w					Γ
rom	x					
fro	у					
	z					

No	de		cos	t to		N
3	7	w	x	у	z	-
	w					
from	x					-
ffro	y					ę.
	z					

z w

No	Node		cost to			
у		w	х	у	z	
	w					
rom	x					
fro	y					
	z					

	Node y		cost to				
			w	x	у	z	
		w					
	rom	x					
	fro	y					
		z					

Node z			cos	Nod		de		
		w	x	у	z		2	5
	w							w
B	x						в	x
from	у						fron	у
	z							z

cost to			Node		cost to			
	x	у	z	z		w	x	y
					w			
				rom	x			
				ffro	y			
				z				

,	Node		de	cost to				
	z		z		w	x	у	z
				w				
			E	x				
			from	у				
				z				

Distance Vector algorithm

Node w			cost to			
		w	x	у	z	
	w	0	6	8	25	
from	x	8	8	8	8	
ffro	у	œ	œ	80	œ	
	z	œ	œ	œ	œ	

Node w		cost to					
		w	x	у	z		
	w	0	6	8	13		
rom	x	6	0	2	7		
ĝ.	у	8	œ	80	8	ļ	
V.	z	25	7	œ	0		
X1							

Node w		cost to				
		w	x	у	z	
	w	0	6	8	13	
from	x	6	0	2	7	
ffc	у	8	8	8	8	
	z	13	7	9	0	

Node w		cost to				
		w	x	у	z	
	w				3	
from	x					
firo	у					
	z					

Node x			cost to				
1400	rode x		x	у	z		
	w	8	8	8	8		
from	x	6	0	2	7		
ĥ	у	8	8	8	8		
	z	8	8	80	8		

Λ							
NI		cost to					
146	e x	w	x	у	z		
1	w	0	6	8	25		
ş	x	6	0	2	7		
3	у	8	2	0	8		
17	z	25	7	8	0		
Τ',	•						

N	Node x		cost to				
Noue x		w	x	у			
Г	w	0	6	8			
	x	6	0	2			
З.	у	8	2	0			
41	z	13	7	9			
TH	•						

w х y

6 0 2

8 2 0 9

œ

œ œ

w œ œ œ œ

х

cost to

7

œ

Node x			cos	t to	
1100	le x	w x y z			z
	w				
from	x				
ffro	у				
	z				

	Node y			cos	t to	
			w	x	у	z
		w				
	from	x				
	ffro	у				
		z				

Ned	Node z		cos	t to	
1400	ie z	w	x	у	z
	w				
rom	x				
fic	у				
	z				

Nod	Nadaa		cost to			
Node y		w	x	у	z	
	w	8	8	8	8	
E	x	8	œ	80	œ	
from	у	8	2	0	×.	
	z	8	8	8	œ	

Ned	Node z		cost to			
1406	le z	w	x	у	z	
	w	8	8	8	8	
Ξ	x	8	8	8	8	
from	у	8	8	8	8	
	z	25	7	8	0	

H	de y		cos	t to	
E.	ue y	w	x	у	z
ľb	w	8	8	8	8
	х	6	0	2	7
a.	у	8	2	0	9 '
I۱	z	80	œ	œ	80
ΛI					

	Node z		cost to				
			w	x	у	z	
ſ		w	0	6	80	25	
	from	x	6	0	2	7	
	£	у	80	œ	8	8	
		z	13	7	9	0	

ſ						
Noce z		cost to				
		w	x	у	z	
	w	0	6	8	13	
E	x	6	0	2	7	
from	у	8	8	8	8	
	z	13	7	9	0	

	z	1100	IC A	w	x	y
	13		w			
	7	from	x			
	9	ĥ	у			
	0		z			
		Nod	ب ما		cos	t to
1	z	1100	æ y	w	x	y

WOR-K-S	

3. Comparison Link state vs. Distance Vector

Scalability

- LS uses broadcasts to disseminate complete knowledge about all links to entire network
- DV only sends (local) information to neighboring nodes. Convergence time and DV size still increase with network size

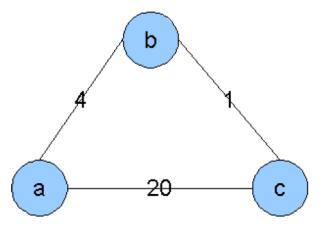
Robustness

- LS: every router does its own calculations
- DV: wrong DV will be used by neighboring nodes and further propagate the error



Count-to-infinity problem

- Q: Explain the count-to-infinity problem using a simple example. How can this problem be avoided?
- Consider the following example:





Count-to-infinity problem (con't)

- $_{\odot}\,$ b sends DV (a,4) to c
 - c computes that it can reach a in 5 hops via b and sends DV (a,5) to b
- Now the cost of the a-b changes to 30
 - $_{\circ}~$ b recomputes its DV to a
 - Using the (old) DV (a,5) from c it computes the DV (a,6) and sends it to c
- $_{\odot}\,$ c recomputes its DV to a
 - Using the DV from b it computes the DV (a,7) and sends it to b



Count-to-infinity problem (con't)

- The last two steps repeat with an increasing DV to reach a until b sends the DV (a,20)
- $_{\odot}\,$ c recomputes its DV to a
 - Using the DV from b it determies that DV (a,20) using the link c-a is less costly and sends it back to b
- $_{\odot}\,$ b recomputes ist DV to a
 - Using the DV (a,20) from c it computes the DV (a,21) and sends it to c
- Now the system is finally stable again



Count-to-infinity problem (con't)

- Count-to-infinitiv problem can be avoided using the poisoned reverse technique.
 - Router A will advertise a distance as infinite to Router B if Router B is on the advertised path
 - In the example: In its advertisements to Router B, Router C will advertise the cost to reach Router A as infinite as long as it routes packets to A via B
 - Poisoned reverse will only prevent routing loops that involve just two gateways. It is still possible to end up with patterns in which three gateways are engaged in mutual deception. E.g. A may believe it has a route through B, B through C, and C through A.



5. Routing policies

- Q: How are routing policies used in BGP.
 Give one example.
- Routing policies determine ...
 - ... which BGP advertisements to regard
 - $_{\circ}$... which routes to advertise
- Example
 - $_{\circ}~$ AS x is connected to AS y and AS z
 - Policy : AS x does not want AS y to route traffic via AS x to AS z
 - Therefore, AS x does not advertise any route to reach AS z to AS y



6. Intra- vs. inter-AS routing

- Q: Why are different inter-AS and intra-AS protocols used in the Internet?
- Different policies
 - Inter-AS: control over how (foreign) traffic is routed via the own network(policy)
 - Intra-AS: control over how traffic is routed within the own network(performance)
- Scale
 - Hierarchical routing saves table size, reduced update traffic



6. Intra- vs. inter-AS routing

• Performance

- ∘ Intra-AS: can focus on performance
- Inter-AS: policy may dominate over performance



Thank you

Any questions?

